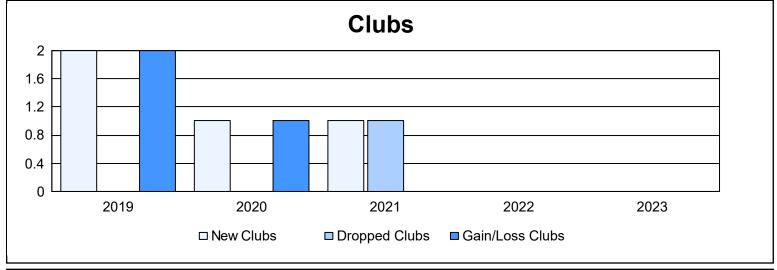
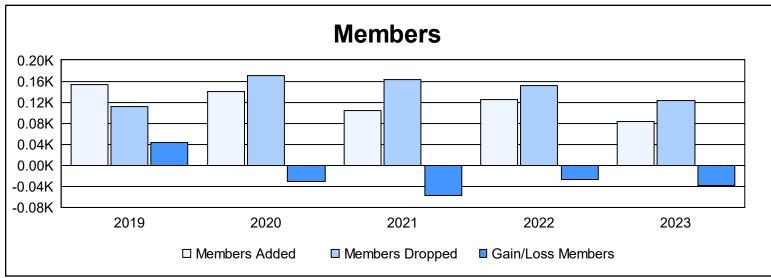
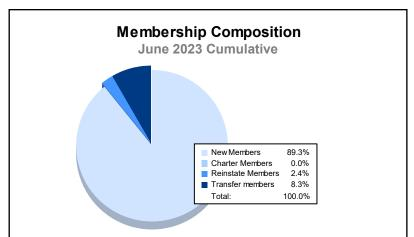
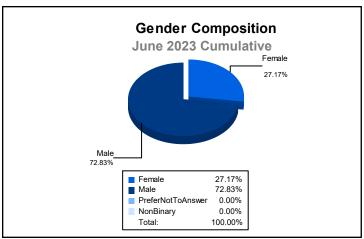
District 108TA3 As of June 2023 Cumulative

Year	New Clubs	Dropped Clubs	Gain/ Loss Clubs	New Members	Charter Members	Reinstate Members	Transfer Members	Total Member Added	Total Members Dropped	Gain/ Loss Members
2018-2019	2	0	2	81	54	7	12	154	111	43
2019-2020	1	0	1	76	25	30	9	140	170	-30
2020-2021	1	1	0	60	27	4	13	104	162	-58
2021-2022	0	0	0	103	8	6	7	124	152	-28
2022-2023	0	0	0	75	0	2	7	84	123	-39
Average	1	0	1	79	23	10	10	121	144	-22









MBR0065 Page 2 of 2 9/8/2023 4:12:36PM